

HPM788 Ceramic Hygienic Pressure Transmitter



Nanjing Hangjia Electronic Technology Co. Ltd.



Overview

HPM788 Ceramic Hygienic Pressure Transmitter adopts imported ceramic sensor as sensitive element, and flat film encapsulation mode directly receives pressure signal. With the high elasticity, wear resistance, corrosion resistance, quick heat dissipation of ceramic, the transmitter has excellent heat stability and very low temperature excursion. Meanwhile, the minimal range is 300Pa and the overload capacity can reach dozens of times of full-scale, which totally solves the problems for the defective overloaded capacity for the small range. So it is very suitable for measuring micro pressure. As the ceramic sensor has no filling liquid, so it won't create process pollution. And its dry-type ceramic diaphragm isn't effected by the way of installation. Because the exposed stress diaphragm at the end of clamp can directly receive the pressure, it can solve the problems like scale formation, insanitation and blocking of viscous pressure. This product can be widely used in medicine, food, liquor-making and other hygienic industries or in the field where the measuring medium is easy to scale.

Application: medicine, food, brewing, dairy products, drinks and other viscous clog health requirements of convenient cleaning occasions; Environmental protection chemical coatings, polyurethane equipment, paint detection system

Features

.hygienic type design, conform to GMP, EHEDG and FDA standards

.the pressure core without filling liquid, suitable for food, medicine and other industries

.flat film structure, easy to clear, and scale formation resistance

.with great vibration resistance and impact resistance

.suitable for measuring absolute pressure, gauge pressure and negative pressure

optional various output signals, can be customized according to requirements.

Technical Parameters

Measuring Medium: various liquid, gas or steam compatible with ceramic or 316L stainless steel Pressure Range: -100kPa...0~300Pa...7MPa(Gauge pressure); 0~10kPa...7MPa(Absolute pressure)

Pressure Type: Gauge pressure, absolute pressure or composite pressure

Accuracy: ±0.2%FS (Representative); ±0.5%FS (Maximum)

±0.1%FS/year Long-term Stability:

Temperature Coefficient of Zero: $\pm 0.01\%$ FS/ $^{\circ}$ C (Reference 25 $^{\circ}$ C) Temperature Coefficient of Full Scale: $\pm 0.01\%$ FS/ $^{\circ}$ C (Reference 25 $^{\circ}$ C)

Compensation Temperature: -20~80°C Medium Temperature: $-40 \sim 125 ^{\circ}$ C

Supply Voltage: 24VDC

2

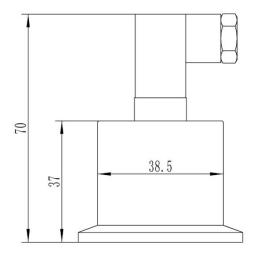


Output Signal: $4\sim$ 20mADC, $0.5\sim$ 4.5VDC etc.

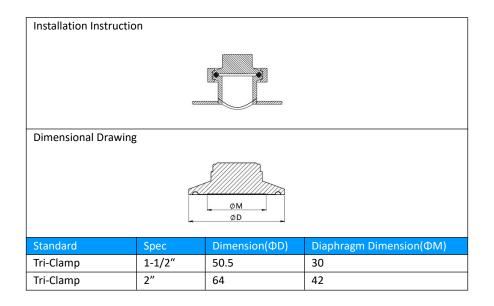
Ingress Protection of Shell: IP65

Electrical Connection: DIN43650, cable outlet, etc.

Structure Drawings (unit:mm)



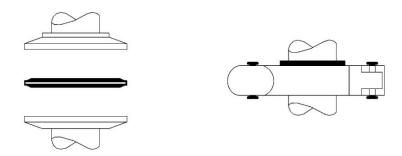
Pressure Port (unit:mm)





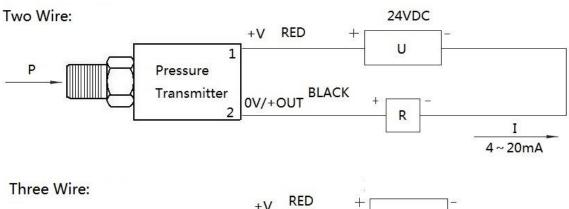
Process Connection

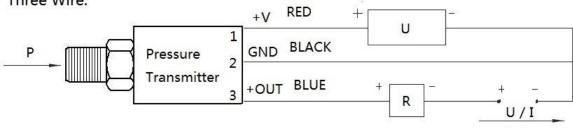
Clamp Installation: choose the gasket that conforms to the hygiene standard to avoid the measurement error caused by over-locking the clamp and squeezing the gasket and diaphragm



Electrical Connection

Cable Outlet	M12×1	Hirschman	Two Wire Current	Three Wire Voltage
RED	1	1	Power+ (+V)	Power+ (+V)
BLACK	2	2	Power- (0V/+OUT)	Common Port (GND)
BLUE	3	3	N/A	Output+ (+OUT)







Ordering Guide

Item NO.	Туре						
HPM788	Ceramic Hygienic Pressure Transmitter						
	Pressure Range	Measuring Range					
	(0~X)kPa	Fill out X directly					
		Code	Output Signal				
		B1	(4∼20)mA				
		В3	(0∼10)V				
		B4	(0∼5)V				
		B5	(1∼5)V				
			Code	Thread Spec			
			K1	Tri-Clamp 1-1/2" Quick Clamp			
			K2	Tri-Clamp 2" Quick Clamp			
			К3	DIN11851 DN25 Joint Nut			
			K4	DIN11851 DN40 Joint Nut			
			K5	SMS DN1-1/2" Joint Nut			
			К6	SMS DN2" Joint Nut			
			F20	DN20 Flange Connection			
				Code	Electrical Connection		
				C1	DIN43650		
				C2	Cable Outlet		
				C5 M12×1 Code Structure&Ma M6 Ceramic Capa			
						Structu	re&Material
						Cerami	c Capacitor
						Code	Additional Functions
						Y2	Protective Shell
						Y5	Delicate Protecting Jacket
						S4	Thread 304 Material
						S6	Thread 316L Material
HPM788	(0~1)kPa	B1	K1	C1	M6	Y5 S6	